HOT Series:

The HOT Series is a high quality all stainless steel pressure transmitter, intended for use in the measurement of gases and liquids compatible with stainless steel.

The HOT Series is suitable for automotive, industrial hydraulics, refrigeration, off-road, construction and agricultural applications.

With additional EMI / RFI protection, low static and thermal errors and high resistance to shock and vibration as standard, the HOT Series assures trouble free operation at temperatures up to °125C.

The HOT Series piezo resistive sensing element coupled with the latest ASIC circuitry, assures excellent accuracy, choice of high level outputs and long stability, protected within a rugged, stainless steel housing.

The HOT Series high strength stainless steel construction contains no silicone oil and no internal O- rings. Measurements are available in gauge and absolute pressure, with ranges up to 4,000 bar and are backed by a one-year warranty.

Technical Specifications					
Protection standard	IP66				
Operating temperature	-25 To +125				
Body Material	Stainless steel 304				
Connection Type	1/4 inch				
Weight	60g				
Diameter	22mm				
During the sensor	66mm				
Response Time	Less than 1 ms				
The initial pressure	To 4 times the rated				
Proper functioning	Up to 2 times rated				
Shake	25 G, 20 ~ 2000Hz				
Shock	100G, 11 msec, 1 / 2sine				

perating temperature	-25 To +125		
ody Material	Stainless steel 304		
Connection Type	1/4 inch		
Veight	60g		
Diameter	22mm		
Ouring the sensor	66mm		
esponse Time	Less than 1 ms		
he initial pressure	To 4 times the rated		
roper functioning	Up to 2 times rated		
hake	25 G, 20 ~ 2000Hz		
hock	100G, 11 msec, 1 / 2sine		

Applications

- air compressor
- Pump control
- Crane
- Building installations
- Press
- Plastic Machinery
- Level control

Code	Output	Range	
HOTH000.6FLCK	4-20 mA	0 ~ 600 Mb	
HOTH0004FLCK	4-20 mA	0 ~ 4 bar	
HOTH0006FLCK	4-20 mA	0 ~ 6 bar	
HOTH0010FLCK	4-20 mA	0 ~ 10 bar	
HOTH0016FLCK	4-20 mA	0 ~ 16 bar	
HOTH002.5FLCK	4-20 mA	0 ~ 2/5 bar	
HOTH0025FLCK	4-20 mA	0 ~ 25 bar	
HOTH0040FLCK	4-20 mA	0 ~ 40 bar	
HOTH0100FLCK	4-20 mA	0 ~ 100 bar	
HOTH0160FLCK	4-20 mA	0 ~ 160 bar	
HOTH0250FLCK	4-20 mA	0 ~ 250 bar	
HOTH0400FLCK	4-20 mA	0 ~ 400 bar	
HOTH0600FLCK	4-20 mA	0 ~ 600 bar	
HOTHC0001FLCK	4-20 mA	-1 ∼ 1 bar	
HOTHC0004FLCK	4-20 mA	-1 ∼ 4 bar	
HOTF0010FLCK	0-5 V	0 ~ 10 bar	
HOTF0016FLCK	0-5 V	0 ~ 16 bar	
HOTH0800FLCK	4-20 mA	0 ~ 800 bar	
HOTH01000FLCK	4-20 mA	0 ~ 1000 bar	
HOTJ0010FLCK	0-10 V	0 ~ 10 bar	
HOTJ0016FLCK	0-10 V	0 ~ 16 bar	
HOTJ0025FLCK	0-10 V	0 ~ 25 bar	
HOTJ0040FLCK	0-10 V	0 ~ 40 bar	
HOTJ0250FLCK	0-10 V	0 ~ 250 bar	



HOT H 0004 F L C K

Model Name

HOT Series (Normal Pressure Transmitters)

HOX Series (Explosion Proof Pressure Transmitters)

HOF Series (Flush Diaphragm Pressure Transmitters)

HOM Series (Milli Bar Pressure Transmitters)

 ${\sf HOD}$ Series (High Pressure , Pressure Transmitters)

Output

H: 2 Wire 4 ~ 20 MA

HC: 2 Wire 4 ~ 20 MA Compound

J: 3 Wire 0 ~ 10 V

JC : 3 Wire 0 \sim 10 V Compound

F: 3 Wire $0 \sim 5 V$

Pressure Range

HOT Series : 0 \sim 600 Mbar , -1 \sim 1000 Bar

HOX Series : 0 \sim 2000 Bar HOF Series : 0 \sim 200 Bar HOM Series : 0 \sim 500 Mbar HOD Series : 0 \sim 4000 Bar

Type of Pressure Measuremaent

K : Gauge

Conncetor

C: DIN EN 803 - 175301 Connector

Pressure Port

L: NPT 1/4"

W: G 1/2"(Flush Diaphragm) G: G 1/4"(Normal Type) M: M18x1.5"(High Pressure)

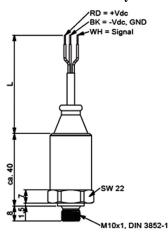
Pressure Unit

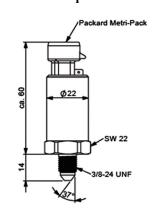
F: BAR R: KPA P: PSI

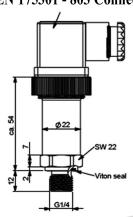
Dimensions:

Cable assembly

Packard Metripac Connector DIN EN 175301 - 803 Connector







Performance:

Accuracy @ RT % of the range < 0.5 (incl. nonlinearity, hysteresis,

BFSL ≤ 0.125 repeatability, zero-offset and final

Non-linearity % of the range ≤ 0.15 offset acc. to IEC 61298-2)

Repeatability % of the range ≤ 0.10 Stability/year % of the range ≤ 0.10

For pressure ranges above 2000 bar:

Accuracy @ RT % of the range < 1.0 (incl. nonlinearity, hysteresis, BFSL ≤ 0.5 repeatability, zero-offset and final

Non-linearity % of the range ≤ 0.30 Repeatability % of the range ≤ 0.20 Stability/year % of the range ≤ 0.20 Response time (10..90%) t(ms) <1

Overrange pressure up to 2x rated pressure

Burst pressure up to 5x rated pressure

Pressure cycles > 10 million

Environment:

Temperature [°C]:

Measuring medium -40...125
Ambience -40...105
Storage -40...125
Compensated range -20...85

Temperature coefficient within the compensated range:

Mean TC offset % of the range $\leq 0.15 / 10 \text{K}$ Mean TC range % of the range $\leq 0.15 / 10 \text{K}$

Shock 1000 G, 11 msec., 1/2 Sine Sealing IP 66, optional IP69K

Electronics:

Excitation 5 VDC for 0.5 – 4.5 V output,

10 - 32 VDC for 0 - 5 V, 1 - 5 V, 4...20 mA output

12 - 32 VDC for 0 - 10V output

 Output impedance
 < 100 Ω

 Current consumption
 < 10 mA

 Reverse voltage protection
 Yes

Mechanics:

Housing incl. wetted parts

Pressure port

Electrical connection

Weight

304 stainless steel
see select table
see select table
ca. 60g

Hogller™

Type		Output	PIN 1	PIN 2	PIN 3	PIN 4
3	DIN EN	0.5 - 4.5 V , 1 - 5 V , 0 - 10 V	+ Supply	- Supply	Output +	-
		4 20 mA	+ Supply	Current Output -	N/A	-
	175301-8 03-A and C	r ² C	N/A	N/A	N/A	-
10 03		0.5 - 4.5 V , 1 - 5 V , 0 - 10 V	+ Supply	N/A	- Supply	Output +
	Round connector	4 20 mA	+ Supply	N/A	Current Output -	N/A
	M12x1 A	r ² C	1 V +	2 V -	3 SCL	4 SDA
	Packard Metripac	Output	PIN A	PIN B	PIN C	-
		0.5 - 4.5 V , 1 - 5 V , 0 - 10 V	- Supply	+ Supply	Output +	-
		4 20 mA	Current Output	- + Supply	N/A	-
		r ² C	N/A	N/A	N/A	-
	Cable assembly	Output	Red	Black	White	Green
		0.5 - 4.5 V , 1 - 5 V , 0 - 10 V	+ Supply	- Supply	Output +	-
		4 20 mA	+ Supply	Current Output -	- N/A	-
		I ² C	V +	V -	SCL	SDA